Going green

In this unit you are going to

- speak about how "green" you are (Speaking A2 / B1)
- discuss a green company policy (Speaking B1)
- write an informal e-mail on protecting the environment (Writing A2 / B1)
- read an article on going green in the workspace (Reading B1)
- listen to people giving advice on environmental protection (Listening A2 / B1)

Warm-up

How "green" are you?

Have a look at the statements (1–10) and tick the boxes that most closely match your behaviour. Then add up the points for your answers.

	always	sometimes	never
1. Do you cycle or walk to school?			
2. Do you use and refill your own water bottle?			
3. Do you use cotton bags when going grocery shopp	oing?		
4. Do you print out only essential e-mails and documents?			
5. Do you climb the stairs instead of using the lift or the escalator?			
6. Do you try to use less water when brushing your teeth?			
7. Do you turn off appliances rather than using stand-by mode?			
8. Do you buy organic food?			
9. Do you recycle at home?			
10. Do you throw away used batteries in special containers?			
always = 2 points; sometimes = 1 point; never = 0 point	S		
Total points:			



How did you do? Have a look at the score. Compare your results with those of at least three classmates.

Score

- **0–11:** You think it is not important to take care of the environment. In other words, you believe "going green" is too much of an effort and too expensive.
- **12–16:** You try to protect the environment, however, there is still much more you could do. You are on the right track!
- 17–20: You have completely understood what "going green" is all about.

 Congratulations! It would be really great if there were more teenagers who cared as much about the environment as you do.



Listening

We can all make a difference



Listen to the statements and fill in the missing words.

6 1
Track 24

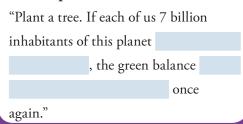
Green tip 1

\sim	_
201	No.
-	
00000	

"I don't want to give you just one tip, because that could make you ignore other tips. But we have to live with less. Less less , less less

Green tip 2					
"I	t	o work every day, rather			
than	an the car. It's better				
for the environment and I can					
		with people on the			
way."					

Green tip 3



Green tip 4					
"I never use		. Instead, I			
have little bags made out of jute material, like we					
had in the old days. Using the traditional jute bags					
not only ,					
but it creates jobs for people who sew the bags."					

Green tip 5 "Take . You don't use any electricity and too."



"Always clean ı	up after yourself.	You are		
responsible for you produce				
and you should	l ensure that it's d	isposed of in		
an		."		

Green tip 7

"A monitor uses a lot of energy, more than yo					
may realise – i	t needs about				
	of the energy	your entire	com-		
puter uses. So			,,,		



Get into pairs and compare your results. Decide on the three tips that both of you find most important. Write them down. Give reasons for your ranking.

1	
2	
0	
3	

Language in use

A green lifestyle

Have a look at the VocabBooster. Match the expressions in A with the appropriate ones in B. Make up meaningful collocations. Sometimes there is more than one possibility.

			VocabBooster
	A	В	
to separate	1		the PC on stand-by
to buy	2		public transport
to throw away	3		the waste
not to leave	4		light bulbs with energy-saving LEDs
to use	5		organic food
to limit	6		plants in your garden
to make use of	7		your energy use
to replace	8		your use of water
to grow	9		bottles and paper in bottle / paper banks
to reduce	10		natural light







- Fill in the gaps. Use the appropriate collocations from activity 1. Then compare your results with a partner.
 - 1 Everyone should the waste in their homes.
 - 2 A new law says that we have to replace with
 - 3 Always natural light instead of artificial light.
 - 4 Limiting the output of carbon emissions requires that everyone has to reduce his / her
 - 5 Paper and bottles should be thrown away
 - A lot of energy can be saved if we do not leave
 - Make use of whenever it is possible for you. Do not always go by car.
 - In order to limit our carbon footprint, we should buy
 - 9 Growing in your garden is not only beneficial to the environment; it is also much cheaper.
 - 10 When brushing your teeth, your use of water.

Reading

Going green in your workspace

Complete the definitions by using the words from the VocabBooster.

			VocabBooster
■ b	io-degradable ■ policy ■ carbon	footprint ■ to share ■ public trans	port ■ to deliver ■ napkin
■ p.	lastic cutlery ■ carpool ■ usage		
1	If something is	, it m	eans that material can be slowly se-
	parated into very small parts	by bacteria so that it is not harm	nful to the environment.
2	A	is a small piece of o	eloth or paper used during a meal to
	clean your lips and fingers ar	nd to protect your clothes.	
3		means to have or use	something with others.
4		refers to a system of	trains and buses that is run by the
	government.		
5		means to take or brir	ng something to a person or place.
6		includes forks, spoon	s, and knives made of plastic.
7	A	is an officially acce	pted set of rules or ideas about what
	should be done in a company	y, organisation or country.	
8	The	indicates the am	ount of greenhouse gases produced
	by something or someone du	ring a given period.	
9		refers to a group of pe	cople who regularly share a car when
	they are going to and from w	vork.	
10		means the way that s	omething is used.
	ad the text and match the h ch paragraph in the blank gric		raphs (1–5). Write the headline of
Cac	an paragraph in the blank gire		
Α [Digital documents	C Use eco-friendly lunch boxes	■ Reduce paper usage
B 5	Starting a carpool		E Saving energy

There are a few steps that could be followed by each employee to make the workspace greener.



Step 1:

Computers use a lot of energy. If companies came up with rules to reduce wasted electricity, it would help to save energy. Instead of leaving the computer on stand-by mode, it would be good to switch off your PC when you are not using it.

Going green

A Digital documents

B Starting a carpool

- C Use eco-friendly lunch boxes
- Reduce paper usage
- **E** Saving energy



Step 2:

In a world of technological progress, it is important that we try to reduce our carbon footprint. The best way to do that is to digitalize all documents. Instead of printing out page after page of documents, the documents should be shared via the Internet.



Step 3:

Paper waste could be reduced. It would be clever to get environmentally-friendly papers and print on both sides of the paper instead of just one. Only the very important documents should be printed, the rest should be shared as PDF files.



Step 4:

Employees who live close by to each other could start a carpool. It is definitely better for the environment to have four people in one car than to have each person driving his / her own car. The alternative would be biking to work or using public transport.



Step 5:

Instead of buying fast food daily, employees could bring their own food to work using metal or plastic lunch boxes. This would not only save the environment, it would also be good for the employees because they would eat more healthfully.



Get into pairs and discuss the following questions.

- Which of the steps to a greener workspace mentioned in activity 1 has your company already introduced?
- Which of them would you be willing / not be willing to accept? Give reasons.
- 3 Which other things are done at your company to protect the environment?

Speaking



A green company policy

Get into groups of three. Your company wants to do something to protect the environment. Together with your colleagues, try to come up with some pieces of advice on what could be done. Take notes in the mind map on page 149. Use the phrases from the LanguageBox.

LanguageBox

I can see your point.

Sorry, but I have a different idea. I think ...

I totally agree / disagree with you because ...

Could you repeat that please? So can we finally agree that ...





After your discussion, get ready to present your results in class. Use the phrases from the LanguageBox.

LanguageBox

We think that separating the waste / starting carpools / ... would be a good idea because ...

What's more, our company could ... because ...

Another good piece of advice would be to ...

Going by public transport / by bike ... would also be a possibility to save the environment.

Finally, we also think that ... would be an option because ...

Writing

Writing an informal e-mail

Have a look at the pictures (1–6) and match them with the words from the VocabBooster.

VocabBooster

■ barrel ■ trash ■ crude oil ■ tap water ■ steel water bottle / thermos ■ landfill







2





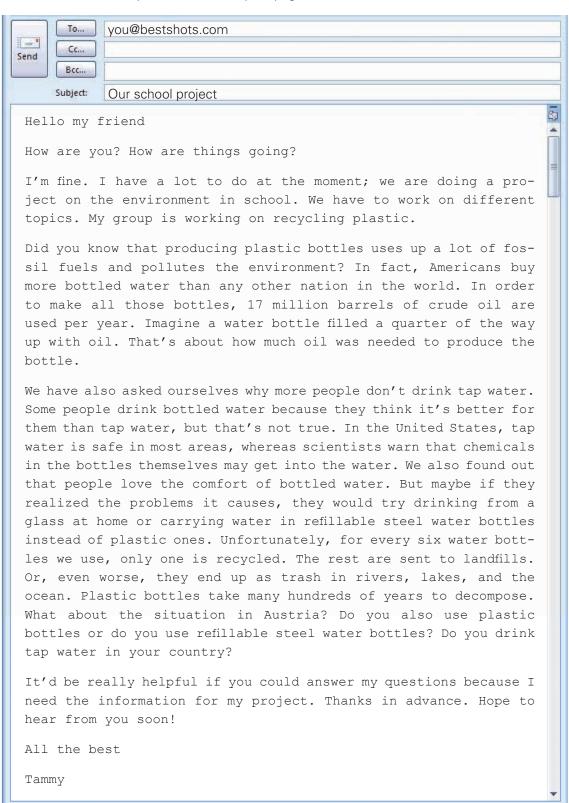


6

Going green



Read the e-mail you got from your American penfriend Tammy. Underline the most important information. Then complete the mind map on page 151.







Get into pairs. Summarise the e-mail with the help of your mind map. Take turns.



You have decided to write an e-mail to your penfriend in the US.

In your e-mail you should

- say what is going on in your life right now
- answer Tammy's questions
- say how important recycling is in Austria.

Use the phrases from the LanguageBox. Write about 150 words.



LanguageBox

Dear Tammy

Thanks for your e-mail. I'm fine.

I have / do not have a lot to do at the moment because ...

Back to the questions in your e-mail.

Here in Austria, we ...

I also use plastic bottles quite often. / I don't use plastic bottles, I prefer to ...

In Austria we have to recycle, which I think is really important to protect the environment.

In the company where I work we separate the waste / try to save energy / try to save paper ...

At home I ...

I hope I was able to answer all your questions.

Hear you soon.

All the best

Language in use

Speak up – talk about it – say something – tell the world to stop destroying our planet!

Trouble-free grammar: say, tell, talk, speak

say

We use say before reported speech and in some common phrases.

She said that she felt very sorry.

tell

We use *tell* when giving information, when we report commands and in common phrases.

He told me to close the window.

tell the truth a lie a story a joke

Please note:

Use talk only: Use speak only:

Stop talking nonsense! I can speak three languages.
Theo often talks rubbish. Could you speak up a bit?

talk / speak

We use talk / speak when two or more people are having a discussion and in some common phrases.

Let's talk / speak about the problem of global warming.

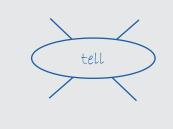
Who were you talking / speaking to on the phone?

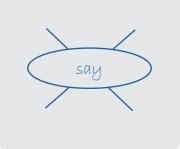
My grandpa often talked / spoke about his days as an environmental activist.

Match the words from the box with the appropriate word in the mind maps and make useful phrases. Compare your results with a partner.

 the truth	hello	about the novel	goodbye	\
me more about it	ajoke	a líe	about the problem	
to your family	a prayer	to somebody on the phone	yes/no	/







Fill in speak / talk / say / tell. Use the correct tense. Sometimes there is more than one possibility. Compare your results with a partner. 1 The article that the number of environmental disasters is increasing. 2 I really appreciate that my best friend always the truth. 3 Please hello to your family. 4 My cousin can three different languages. 5 In our last English lesson we about the latest movie we saw in the cinema. 6 George claims that he never a lie. 7 The comedian jokes that were not really funny. 8 Let's about it later.

to her about everything under the sun.

Review

9 I can

1	Tic	k the correct verb to fil	l the	gap in each	n sentence.	Compare your re	esults v	vith a partner.
	1	How many languages	can S	Sheila		?		
		A tell	В	say	C	speak	D	talk
	2	When you see Fred,			hello to l	nim from me!		
		A tell	В	say	C	speak	D	talk
	3	It is always great when	grar	ndpa		us a joke.		
		A tells	В	says	C	speaks	D	talks
	4	I can never hear what	the to	eacher		. Her voice is	so quie	et.
		A is telling	В	is saying	C	is speaking	D	is talking
	5	Never		a lie. Lies c	lo not travel	far.		
		A tell	В	say	C	speak	D	talk
	6	Could you please stop			nonsen	se!		
		A telling	В	saying	С	speaking	D	talking
	7	If you have a problem,	plea	se just		me about it.		
		A tell	В	say	C	speak	D	talk
	8	They left without			anything. I	did not even ma	nage to	
		goodbye.						
		A telling	В	saying	C	speaking	D	talking
		A tell	В	say	C	speak	D	talk